# GUNGAHLIN SQUARE SECTION 10 GUNGAHLIN

## EXTERNAL FINISHES DRAWING SCHEDULE

COLOURBOND METAL ROOF - SLATE GREY COLOURBOND METAL ROOF - CORIO BLUE COLOURBOND METAL FASCIA - SLATE GREY COLOURBOND METAL FASCIA - CORIO BLUE

ROLLER DOOR - SLATE GREY

CLEAR GLASS BALUSTRADE

CLEAR GLASS BALUSTRADE

PAINT FINISHES

**ALDI STORE** 

HANDRAIL - STAINLESS STEEL

HIGH BUILD PAINT - STURGEON

POWDERCOTED STEEL - OYSTER

BRICK WALL - NERVADA CREAM HIGH BUILD PAINT - VIVID WHITE HIGH BIULD PAINT - OLDE PEWTER

**CLEAR GLASS** 

HIGH BUILD PAINT - GREY NURSE HIGH BUILD PAINT - BLAZER BLUE HIGH BUILD PAINT - KINGFISHER

HIGH BUILD PAINT - MORNING MOON

COLOURBOND METAL ROOF - SLATE GREY
COLOURBOND METAL FASCIA - SLATE GREY

WINDOW FRAME/SHOPFRONT - OLDE PEWTER

POWDERCOATED STEEL - OYSTER

WINDOW FRAME - NATURAL ANODISED ALUMINIUM

DOOR SET - NATURAL ANODISED ALUMINIUM

ARCHITEC'	TURAL		
DRWG NO	REV.	SCALE	DRAWING TITLE
DA-A00	01	NTS	COVER SHEET & DRAWING SCHEDULE
DA-A01	01	1:2500	LOCATION PLAN & GFA SCHEDULE
DA-A02	01	1:350	EXISTING SITE SURVEY
DA-A03	01	1:350	NEW SITE SURVEY
DA-A04	01	1:350	WASTE MANAGEMENT PLAN
DA-A05	01	1:350	VERGE MANAGEMENT PLAN
DA-A06	01	1:350	UNIT TITLE PLAN - BLOCK LAYOUT
DA-D01	01	1:350	GROUND FLOOR PLAN
DA-D02	01	1:350	LEVEL 1 PODIUM LEVEL PLAN
DA-D03	01	1:350	LEVEL 2 FLOOR PLAN
DA-D04	01	1:350	LEVEL 3 FLOOR PLAN
DA-D05	01	1:350	ROOF PLAN
DA-D06	01	1:350	ENCROACHMENT PLAN
DA-E01	01	1:350	STREET ELEVATION 1
DA-E02	01	1:350	STREET ELEVATION 2
DA-A-D01	01	1:200	BLOCK A - GROUND FLOOR PLAN
DA-A-D02	01	1:200	BLOCK A - FIRST & SECOND FLOOR PLAN
DA-A-D03	01	1:200	BLOCK A - THIRD FLOOR & ROOF PLAN
DA-A-E01	01	1:200	BLOCK A - ELEVATIONS
DA-A-F01	01	1:200	BLOCK A - SECTIONS SHEET 1 OF 2
DA-A-F02	01	1:200	BLOCK A - SECTIONS SHEET 2 OF 2
DA-A-X01	01	1:200	BLOCK A - SHADOW DIAGRAM
DA-B-D01	01	1:200	BLOCK B - GROUND FLOOR PLAN
DA-B-D02	01	1:200	BLOCK B - FIRST FLOOR PLAN
DA-B-D03	01	1:200	BLOCK B - ROOF PLAN
DA-B-E01	01	1:200	BLOCK B - ELEVATIONS
DA-B-F01	01	1:200	BLOCK B - SECTIONS SHEET NO 1 OF 2
DA-B-F02	01	1:200	BLOCK B - SECTIONS SHEET NO 2 OF 2
DA-B-X01	01	1:200	BLOCK B - SHADOW DIAGRAM
DA-C-D01	01	1:200	BLOCK C - GROUND FLOOR PLAN
DA-C-D02	01	1:200	BLOCK C - FIRST & SECOND FLOOR PLAN
DA-C-D03	01	1:200	BLOCK C - ROOF PLAN
DA-C-E01	01	1:200	BLOCK C - ELEVATIONS
DA-C-F01	01	1:200	BLOCK C - SECTIONS
DA-C-X01	01	1:200	BLOCK C - SHADOW DIAGRAM
DA-D-D01	01	1:100	BLOCK D - GROUND FLOOR PLAN
DA-D-D02	01	1:100	BLOCK D - FIRST FLOOR PLAN
DA-D-D03	01	1:100	BLOCK D - SECOND FLOOR PLAN
DA-D-D04	01	1:100	BLOCK D - ROOF PLAN
DA-D-E01	01	1:100	BLOCK D - ELEVATIONS SHEET NO 1 OF 2
DA-D-E02	01	1:100	BLOCK D - ELEVATIONS SHEET NO 2 OF 2
DA-D-F01	01	1:100	BLOCK D - SECTIONS
DA-D-X01	01	1:100	BLOCK D - SHADOW DIAGRAM

LANDSCAPE			
DRWG NO	REV.	SCALE	DRAWING TITLE
DA LANDSCAPE 01	DSCAPE 01 01 1:200		LANDSCAPE PLAN
CIVIL			
DRWG NO	REV.	SCALE	DRAWING TITLE
D01	<b>1</b>	1:200	GENERAL ARRANGEMENT SHEET 1
D02	1	1:200	GENERAL ARRANGEMENT SHEET 2
D03	1	MISC	MISCELLANEOUS DETAILS
D04	1	1:400	SEDIMENT CONTROL AND VERGE MGNT
D05	. 1	1:400	WATER MANAGMENT PLAN
•			

200309769

STRUCTURAL ENGINEER SOUTHERN CROSS HOUSE 9 MCKAY STREET TURNER ACT 2612 PH (02) 6247 0011 **MURTAGH BOND** CIVIL & WASTE ENGINEERS SUITE 15/16 14 LONSDALE ST BRADDON ACT 2612 PH (02) 6257 2706 FAX (02) 6247 2203 SELLICK CONSULTANTS ELECTRICAL/MECHANICAL & HYDRAULIC ENGINEER LVL 2 ENDEVOUR HOUSE FRANKLIN ST MANUKA ACT 2603 NORMAN DISNEY & YOUNG MECHANICAL ENGINEER PO BOX 440 MAWSON ACT 2607 **GLAVIMANS & ASSOCIATES** PH 0414 628 614 ACOUSTIC ENGINEER SUITE 3, 6-9 CREWE PLACE ROSEBERRY NSW 2018 ACOUSTIC LOGIC ACCESSIBILITY CONSULTANT SUITE 10 68 JARDINE ST KINGSTON ACT 2604 ERIC MARTIN AND ASSOCIATES

BLIGH VOLLER NIELD

BRUSBANE SYDNEY CANBERRA MELBOURNE

BUGH VOLLER NIELD PTY LTD ACN 010 724 339
LVL 1 SYDNEY BUILDING 121 LONDON CIRCUIT
CANBERRA ACT 2501 AUSTRALIA
GPO BOX 2619 CANBERRA ACT 2501 AUSTRALIA
TELEPHONE BIZ 6249 8666 FACSIMILE 612 6257 4859
canborra@byn.com.au

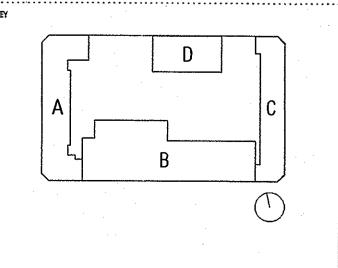
BLIgh Voller Nield

LANDSCAPE ARCHITECT
CIA LANDSCAPES
AND COLOUR
AND COLOUR
AND COLOUR
FAX (02) 6257 6257 2733

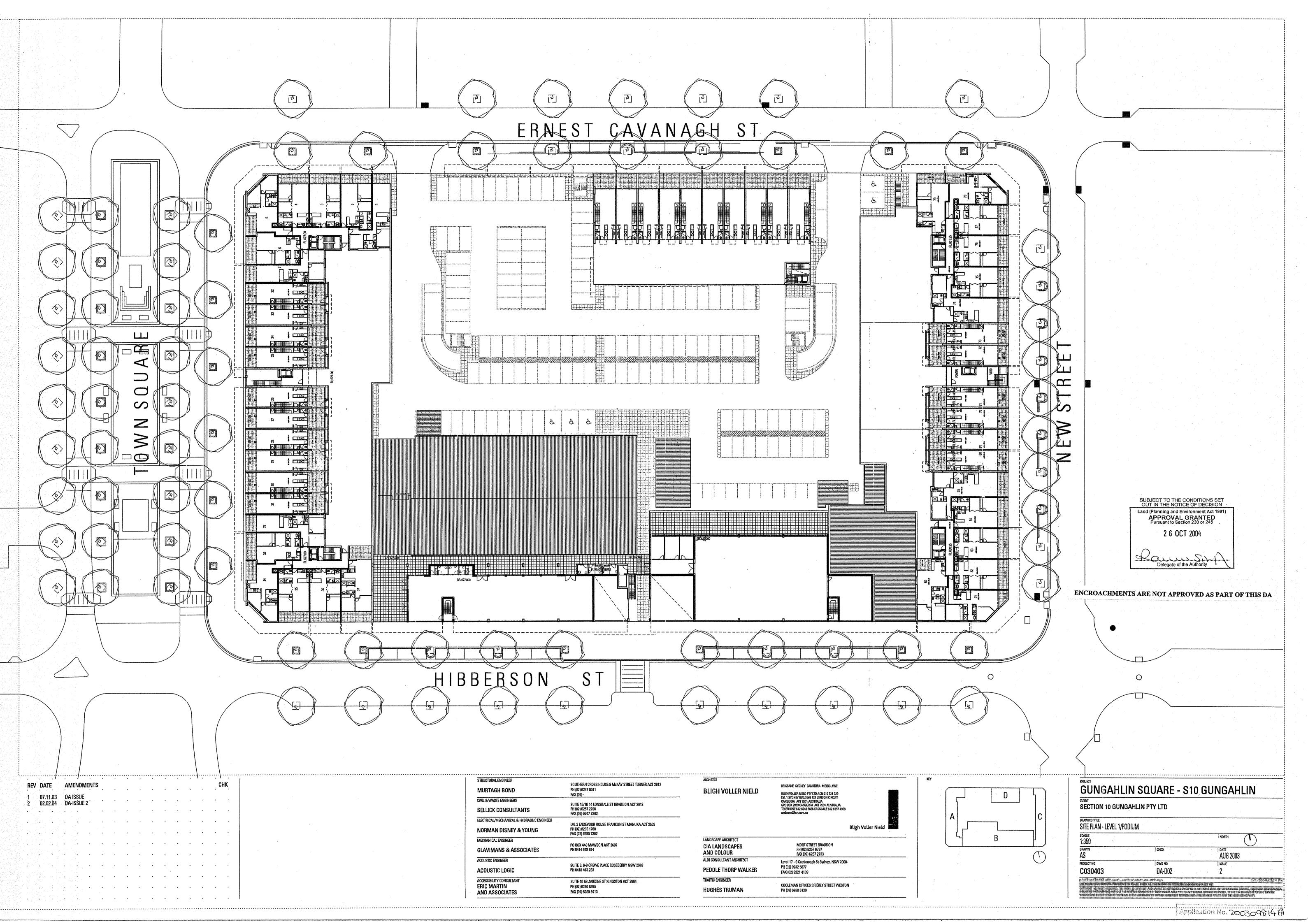
ALDI CONSULTANT ARCHITECT
Level 17 - 9 Castlereagh St Sydney, NSW 2000PH (02) 9232 5877
FAX (02) 9221 4139

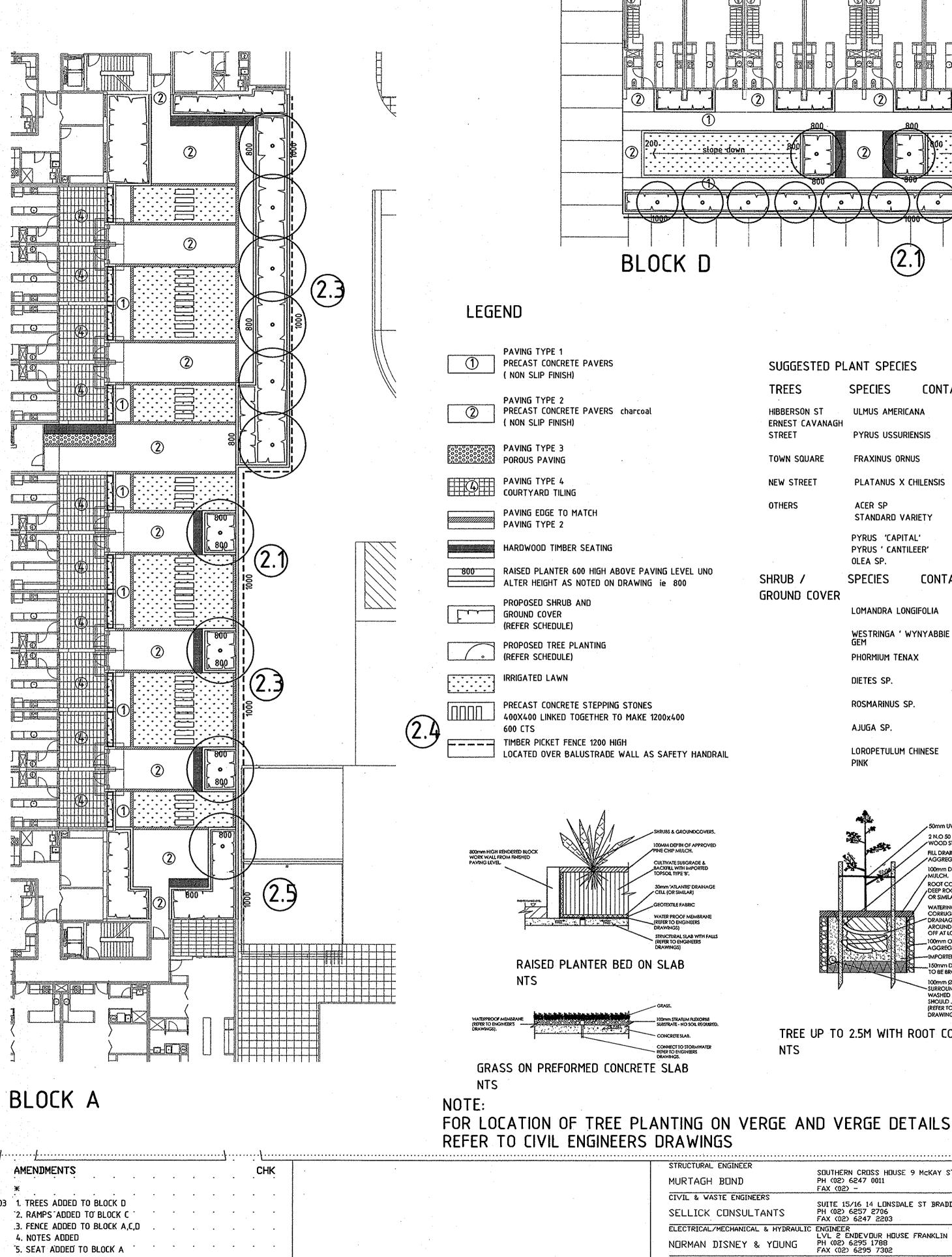
TRAFFIC ENGINEER

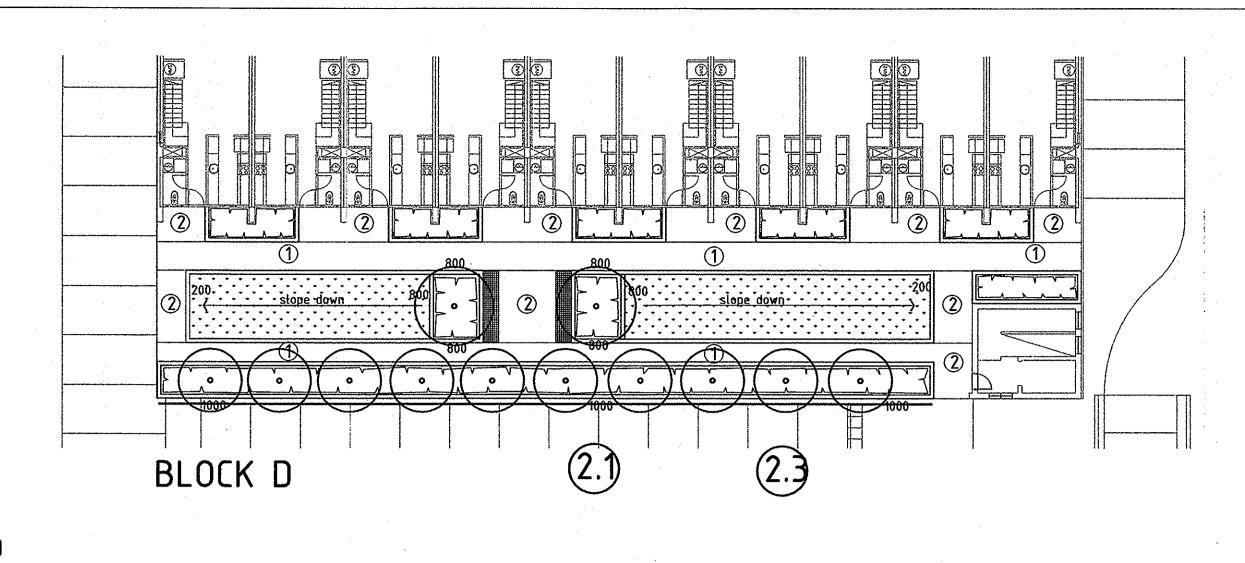
COOLEMAN OFFICES BRIERLY STREET WESTON
PH (02) 6288 6130



	· · · · · · · · · · · · · · · · · · ·		• • • • • • • • • • • • • • • • • • • •
OLET BUNGAHLI	N SQUARE - S10	GUNGAHL	.IN
ECTION 10 GUNG	AHLIN PTY LTD		
awing title OVER SHEET & DRAWII	NG SCHEDULE		
ales TS		NORTH	
s S	CHO	SEPT 2003	
OJECT NO	DWG NO	ISSUE	
030403	DA-A00	1 -	
\03\c030403.si0\CAD\_ccti			#/7/2003:45:23 P
	D SCALED. CHECK ALL DIMENSIONS ON SITE BEFORE FABRICAT		
JUUNG PRUIDCOPTING) WITHOUT THE W	RK IS COPYRIGHT AND CANNOT BE REPRODUCED OR COPIED IN RITTEN PERMISSION OF BUCH VOLLEN NIELD FTY LTD. ANY LIC OF THE AGREEMENT OR IMPLED AGREEMENT BETWEEN BUCH	YNSE EXPRESS OR BUPILED. YO HER THIS DO	YTELEFOT FOR A LIV PHOODS







#### LEGEND

PRECAST CONCRETE PAVERS ( NON SLIP FINISH)

**PAVING TYPE 2** PRECAST CONCRETE PAVERS charcoal ( NON SLIP FINISH)

PAVING TYPE 3 **POROUS PAVING** 

PAVING TYPE 4
COURTYARD TILING

PAVING EDGE TO MATCH PAVING TYPE 2

HARDWOOD TIMBER SEATING

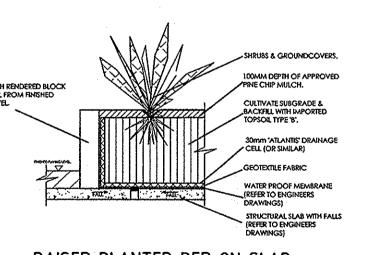
RAISED PLANTER 600 HIGH ABOVE PAVING LEVEL UNO ALTER HEIGHT AS NOTED ON DRAWING ie 800

PROPOSED SHRUB AND GROUND COVER (REFER SCHEDULE)

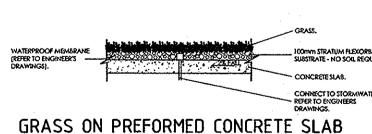
PROPOSED TREE PLANTING (REFER SCHEDULE) IRRIGATED LAWN

PRECAST CONCRETE STEPPING STONES
400X400 LINKED TOGETHER TO MAKE 1200x400

TIMBER PICKET FENCE 1200 HIGH LOCATED OVER BALUSTRADE WALL AS SAFETY HANDRAIL



RAISED PLANTER BED ON SLAB



TREE UP TO 2.5M WITH ROOT CONTROL BARRIER

## SUGGESTED PLANT SPECIES

CONTAINER SIZE/HEIGHT HIBBERSON ST ULMUS AMERICANA ERNEST CAVANAGH STREET PYRUS USSURIENSIS 2.5M TOWN SQUARE FRAXINUS ORNUS 2.5M

**NEW STREET** PLATANUS X CHILENSIS 2.5M 2.0M TRUNK OTHERS ACER SP

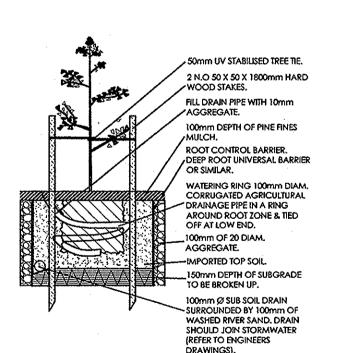
STANDARD VARIETY

PYRUS 'CAPITAL' PYRUS 'CANTILEER' 2.0M OLEA SP. 2.0M

SHRUB / **SPECIES** CONTAINER SIZE/HEIGHT GROUND COVER

LOMANDRA LONGIFOLIA WESTRINGA 'WYNYABBIE 150MM PHORMIUM TENAX DIETES SP. ROSMARINUS SP.

LOROPETULUM CHINESE



NTS

#### NOTES

REFER TO DUS DESIGN STANDARDS FOR URBAN INFRASTRUCTURE AND THE STANDARD SPECIFICATION FOR URBAN SPECIFICATION INFRASTRUCTURE WORKS.

\* THE CONTRACTOR SHALL CONFIRM THE LOCATION OF ALL SERVICES WITH RELEVENT AUTHORITIES PRIOR TO PLANTING.

\* NO TREE PLANTING SHALL BE CARRIED OUT WITHIN 5.0M OF OVERHEAD POWERLINES, 2.0M

OF WATERMAINS, 3.0M OF SEWERLINES, OR 1.0M OF STORMWATER LINES. \* ALL PLANTING LAYOUTS ARE TO BE APPROVED BY THE SUPERINTENDENT PRIOR TO PLANTING.

\* ALL SHRUB PLANTED AREAS ARE TO BE MULCHED WITH 100mm DEPTH OF PINE FINES MULCH. ALL PLANTING BED AREAS ARE TO BE SLIGHTLY RAISED ABOVE NATURAL SURFACE TO PROVIDE FREE DRAINAGE.ALL SHRUB BEDS AND GRASS AREAS UNLESS INDICATED OTHERWISE ARE TO BE PAVER EDGED. TOP OF PAVER EDGE IS TO BE FLUSH WITH TURF.

\* MULCH BED AREAS SHOULD NOT EXCEED A 1:3 GRADE.

\* GRASSED AREAS SHOULD NOT EXCEED A 1:4 GRADE.

\* FOR MASS PLANTING IN MULCH BED AREAS CULTIVATE THE SUB GRADE TO A DEPTH OF

\* DECIDUOUS TREES SHOULD HAVE TWO STAKES 50X50X1800mm DRIVEN 600mm INTO THE GROUND AND TWO TIES BRACING TREE AGAINST EXCESSIVE MOVEMENT IN THE WIND. TIES SHOULD BE HESSIAN WEBBING TIED AT SAME HEIGHT AS LOW AS PRACTICAL (APPROX' 3 THE HEIGHT OF TREE STOCK).

\* GRAVEL AREAS SHOULD NOT EXCEED A 1:100 GRADE.

\* CARRY OUT TURFING WHERE SHOWN ON PLANS IN ACCORDANCE WITH LG A3.3 OF LANDSCAPE DESIGN AND CONSTRUCTION GUIDELINES, UNLESS SPECIFIED OTHER WISE. SEED MIX TYPE SHOULD BE AS FOLLOWS:

IRRIGATED AREAS MIX DETAILS APPLICATION RATE Tall Fescue

Kentucky Blue Grass O'Connor's Strawberry

\* PAVING SHOULD BE LAID TO MANUFACTURER'S SPECIFICATIONS.

\* ALL OFF SITE WORKS OR AREAS OF DISTURBANCE ARE TO BE REINSTATED TO THE APPROPRIATE GOVERNMENT DEPARTMENTAL STANDARDS, AND INSPECTED AT VARIOUS STAGES FOR APPROVAL BY THE APPROPRIATE AUTHORITIES.

\* ALL LANDSCAPE PLANS PRESENTED ASSUME THAT ALL BASE INFORMATION IS ACCURATE AND TO SCALE. THE CONTRACTOR SHOULD CHECK LANDSCAPE PLANS PRESENTED FOR ANY DISCREPANCIES WITH THE EXISTING SITE CONDITIONS OR OTHER DRAWINGS PRESENTED PRIOR TO ANY CONSTRUCTION WORK TAKING PLACE. IF DISCREPANCIES DO OCCUR THESE SHOULD BE HIGHLIGHTED AT ONCE TO THE SUPERINTENDENT PRIOR TO ANY CONSTRUCTION WORK

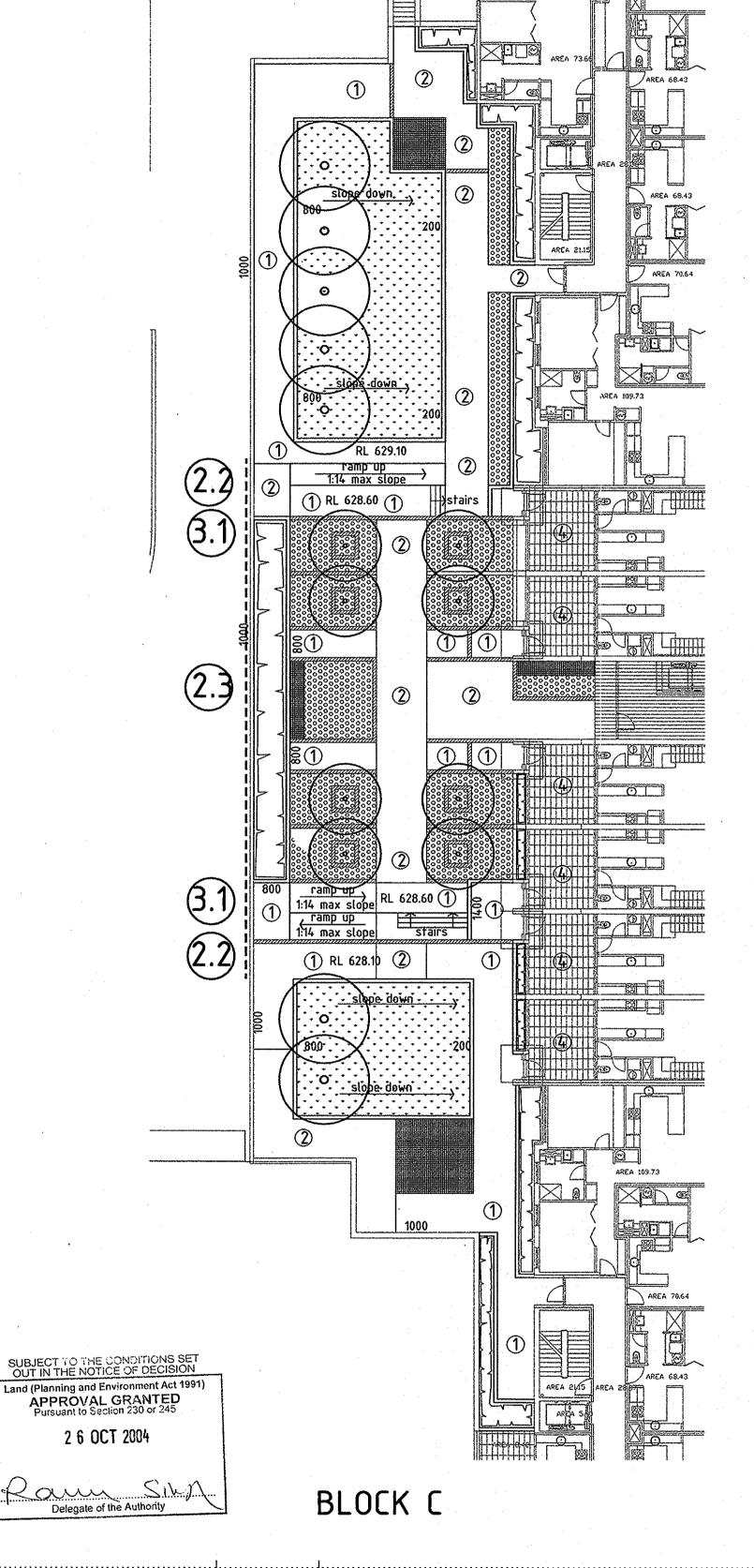
\* THESE LANDSCAPE PLANS ASSUME ALL LANDSCAPED AREAS WILL BE IRRIGATED AUTOMATICALLY TO APPROPRIATE STANDARDS.

\* FOR MORE DETAIL REFER TO THE PROJECT ARCHITECTS, AND ENGINEERS DRAWINGS.

\* INCLUDE SUB-SOIL DRAINS IN AREAS INDICATED, SUB-SOIL DRAINS SHALL CONNECT INTO STORMWATER & BE COVERED WITH FILTER FABRIC, DRAINS SHOULD BE SURROUNDED WITH A MINIMUM 100MM OF F.C.R OR WASHED SAND.

\* PLANTING SHOWN REFLECTS THE DESIGN INTENT, EXACT NUMBERS AND LOCATIONS WILL REQUIRE CONFIRMATION ON SITE BY THE SUPERINTENDENT - IN THE CASE THAT WALL LOCATIONS/ PAVING PLATFORM ETC ARE ALTERED ON SITE FROM THE BASE INFORMATION PROVIDED FOR THE LANDSCAPE DRAWINGS

\* CONSOLIDATION: PERIOD TO BE 13 WEEKS



STRUCTURAL ENGINEER MURTAGH BOND PH (02) 6247 0011 FAX (02) -CIVIL & WASTE ENGINEERS 22/11/03 1. TREES ADDED TO BLOCK D SELLICK CONSULTANTS MECHANICAL ENGINEER GLAVIMANS & ASSUCIATES PD BOX 440 MAWSON ACT 2607 PH 0414 628 614 25/11/03 1. DISABLED RAMPS REVISED ACOUSTIC ENGINEER ACOUSTIC LOGIC ACCESSIBILITY CONSULTANT ERIC MARTIN

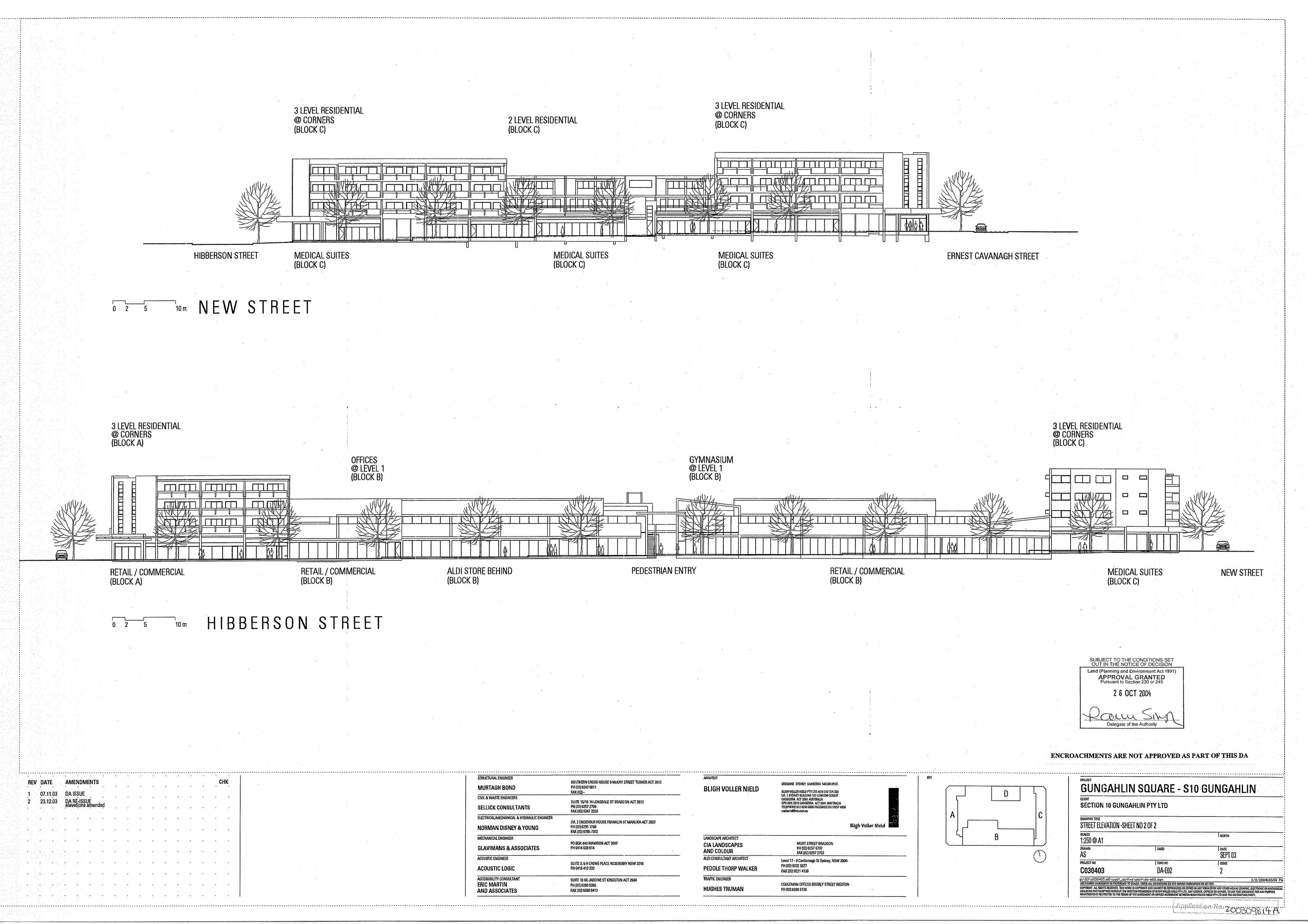
SOUTHERN CROSS HOUSE 9 McKAY STREET TURNER ACT 2612 SUITE 15/16 14 LONSDALE ST BRADDON ACT 2612 PH (02) 6257 2706 FAX (02) 6247 2203 ELECTRICAL/MECHANICAL & HYDRAULIC ENGINEER
LVL 2 ENDEVOUR HOUSE FRANKLIN ST MANUKA ACT 2603
NORMAN DISNEY & YOUNG PH (02) 6295 1788
FAX (02) 6295 7302 ALDI CONSULTANT ARCHITECT ALDI CONSULTANT ARCHITECT Level 17 - 9 Castlereagh St Sydney, NSW 2000-PEDDLE THORP WALKER PH (02) 9232 5877
FAX (02) 9221 4139 SUITE 3, 6-9 CREWE PLACE ROSEBERRY NSW 2018 PH 0418 413 233 TRAFFIC ENGINEER SUITE 10 68 JARDINE ST KINGSTON ACT 2604 PH (02) 6260 6395 HUGHES TRUMAN AND ASSOCIATES FAX (02) 6260 6413

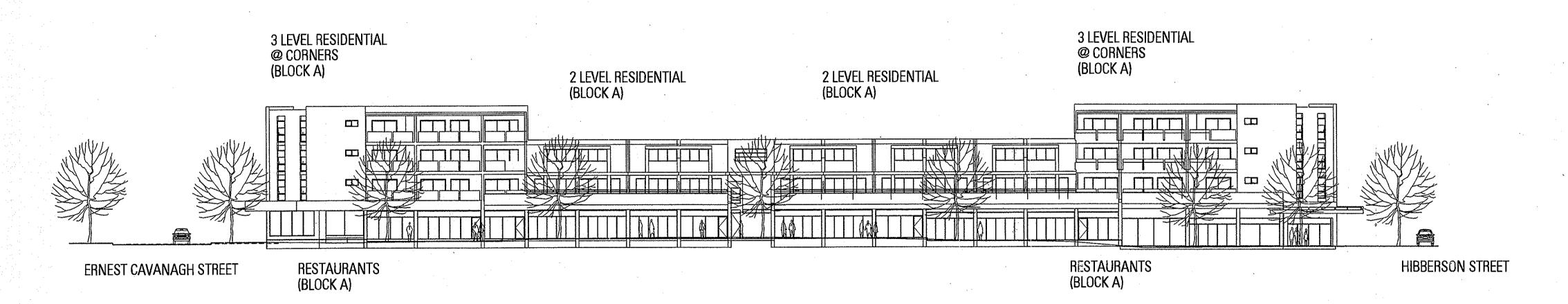
BRISBANE SYDNEY CANBERRA MELBOURNE BLIGH VOLLER NIELD BLIGH VOLLER NIELD PTY LTD ACN 010 724 339 BLIGH VULLER NIELD FIT LID ACM UN 724 339
LVL 1 SYDNEY BUILDING 121 LENDEN CIRCUIT
CANBERRA ACT 2601 AUSTRALIA
GPD BOX 2819 CANBERRA ACT 2601 AUSTRALIA
TELEPHONE 612 6249 8666 FACSIMILE 612 6257 4958 Bligh Voller LANDSCAPE ARCHITECT MORT STREET BRADDON PH (02) 6257 6797 CIA LANDSCAPES AND COLOUR FAX (02) 6257 2733

COOLEMAN OFFICES BRIERLY STREET WESTON

PH (02) 6288 6130

GUNGAHLIN SQUARE - S10 GUNGAHLIN SECTION 10 GUNGAHLIN PTY LTD DRAWING TITLE LANDSCAPE PLAN NORTH DATE AUG 2003 DA-LANDSCAPE 01 03 PROJECT NO C030403 SFILES SDATES STIME
USE FIGURED DIMENSIONS IN PREFERENCE TO SCALED. CHECK ALL DIMENSIONS ON SITE BEFORE FABRICATION OR SE COPITION ALL EXAMS RESERVED THIS YORK IS COPITION AND CAMACH THE REPRODUCED OR COPITION DAY FORM OR HE ANY OTHER MANS CHAMAGE, ELECTRONIC OR MICHAEL DESCRIPTION OF WHICH HE VISITION FOR MANY PURPOSES. THE PROPERTY OF THE VISITION FOR MAY PURPOSE WHITEOVER IS SERVICIONED FOR THE WASHINGTON OR PURPOSE WHITEOVER IS SERVICIONED TO THE RESERVED WITH THE WASHINGTON PARTY.





STRUCTURAL ENGINEER

**MURTAGH BOND** 

CMIL & WASTE ENGINEERS

MECHANICAL ENGINEER

ACOUSTIC ENGINEER

ERIC MARTIN

ACOUSTIC LOGIC

ACCESSIBILITY CONSULTANT

AND ASSOCIATES


SELLICK CONSULTANTS

NORMAN DISNEY & YOUNG

**GLAVIMANS & ASSOCIATES** 

ELECTRICAL/MECHANICAL & HYDRAULIC ENGINEER

TOWN SQUARE (GUNGAHLIN PLACE)



**BLIGH VOLLER NIELD** 

LANDSCAPE ARCHITECT

CIA LANDSCAPES AND COLOUR

**HUGHES TRUMAN** 

PEDOLE THORP WALKER

SOUTHERN CROSS HOUSE 9 McKAY STREET TURNER ACT 2612

SUITE 15/16 14 LONSDALE ST BRADE ON ACT 2612

SUITE 3, 6-9 CREWE PLACE ROSEBERRY NSW 2018

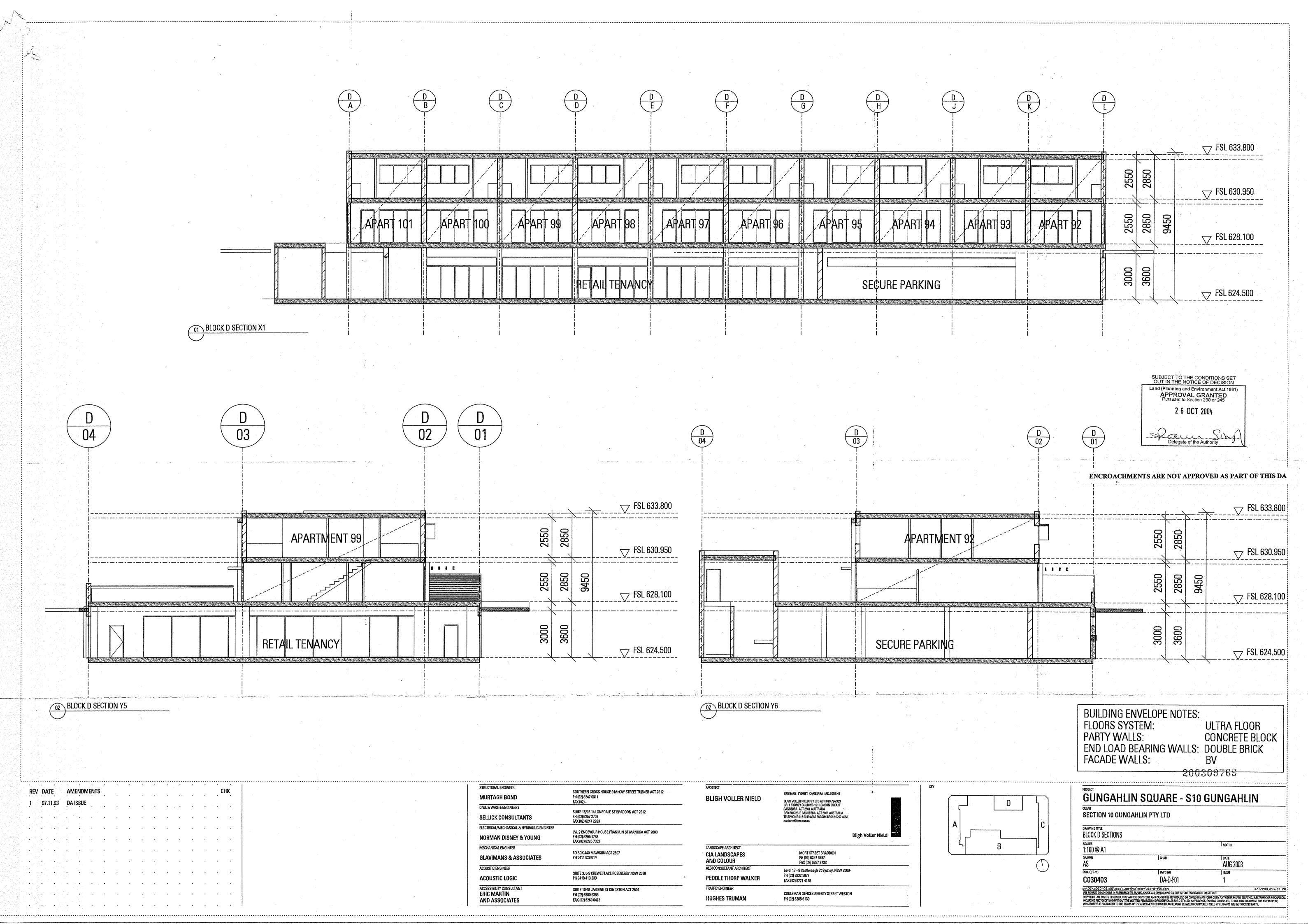
SUITE 10 68 JARDINE ST KINGSTON ACT 2604

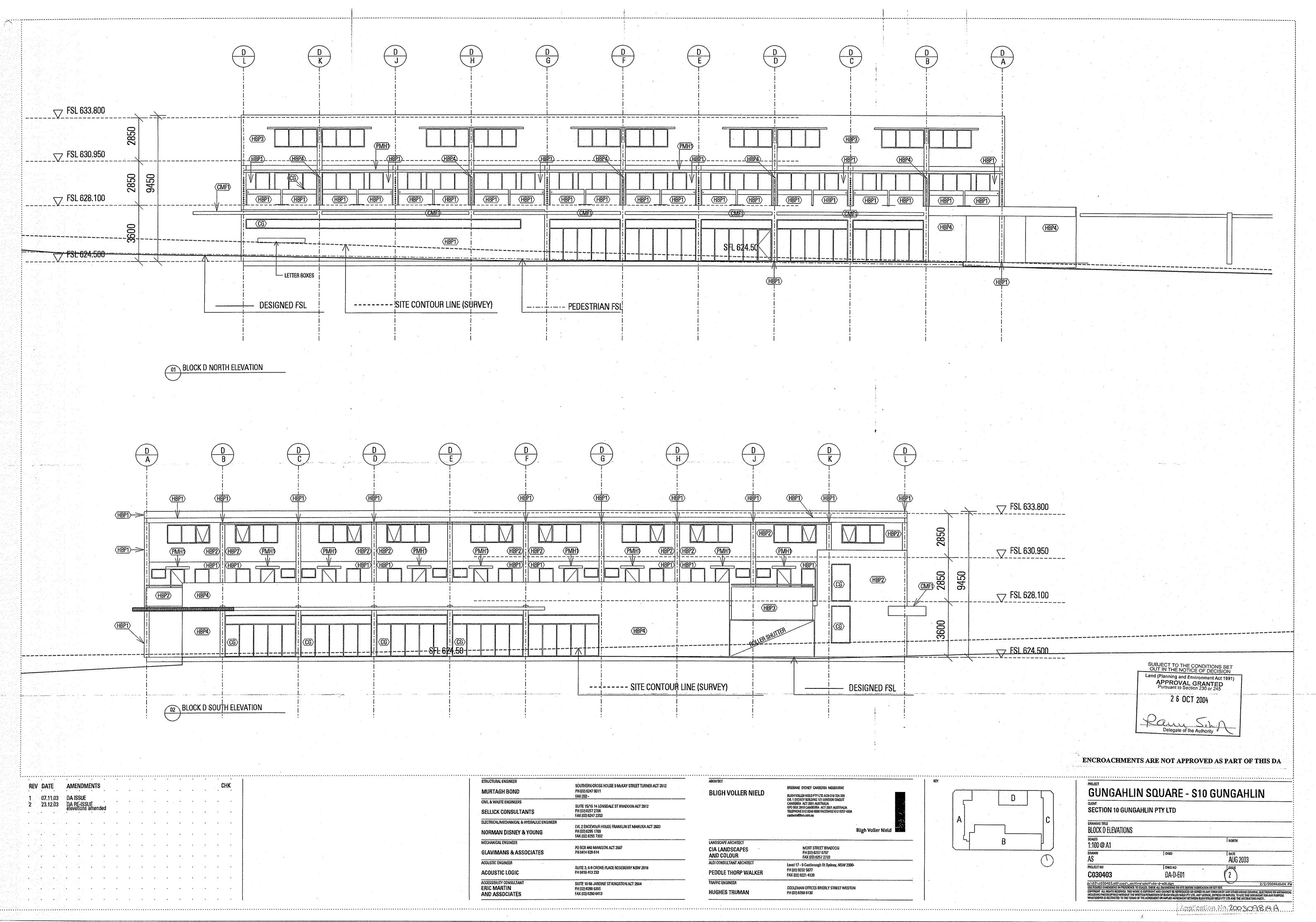
PO BOX 440 MAWSON ACT 2607

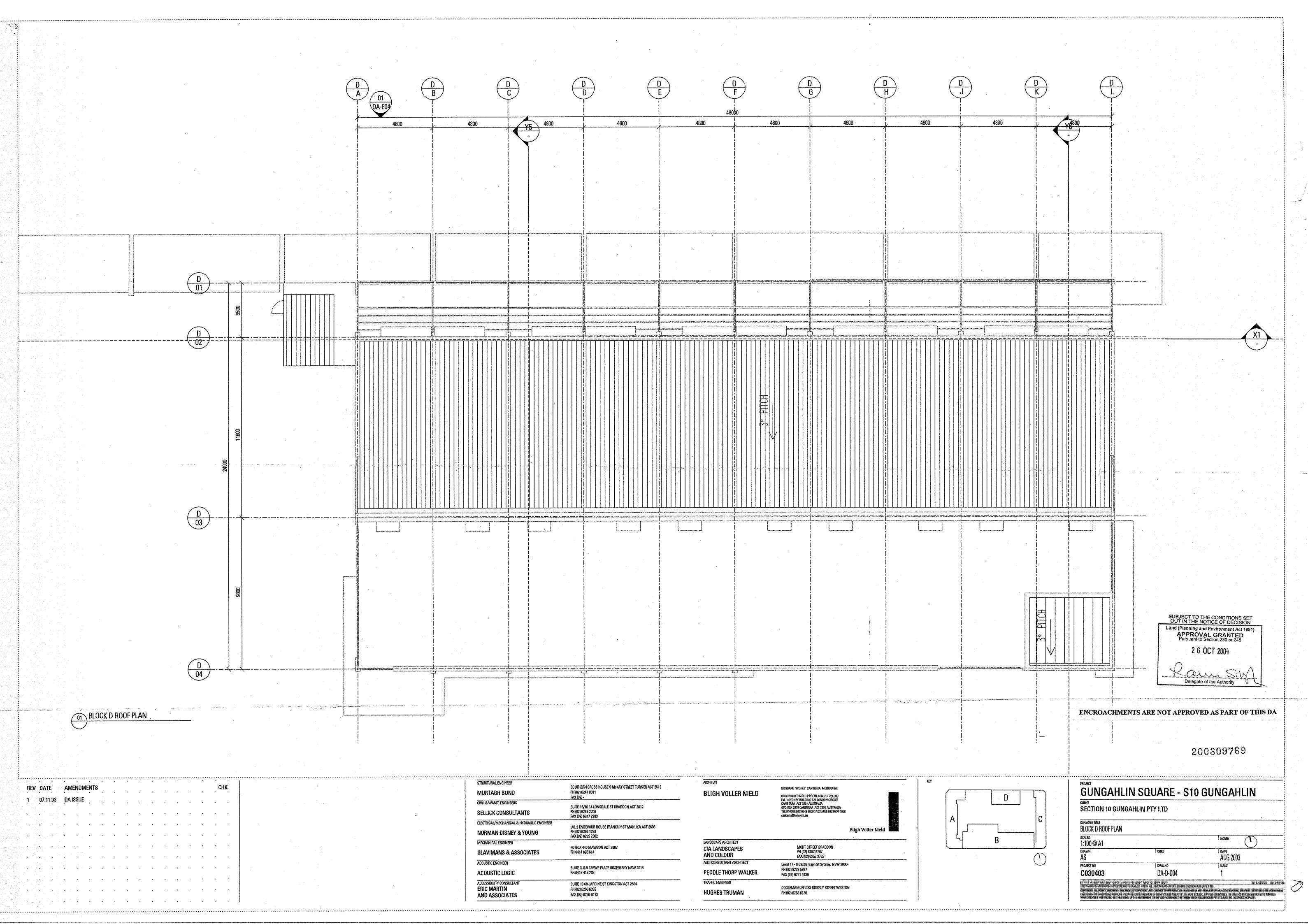
FAX (02) 6260 6413

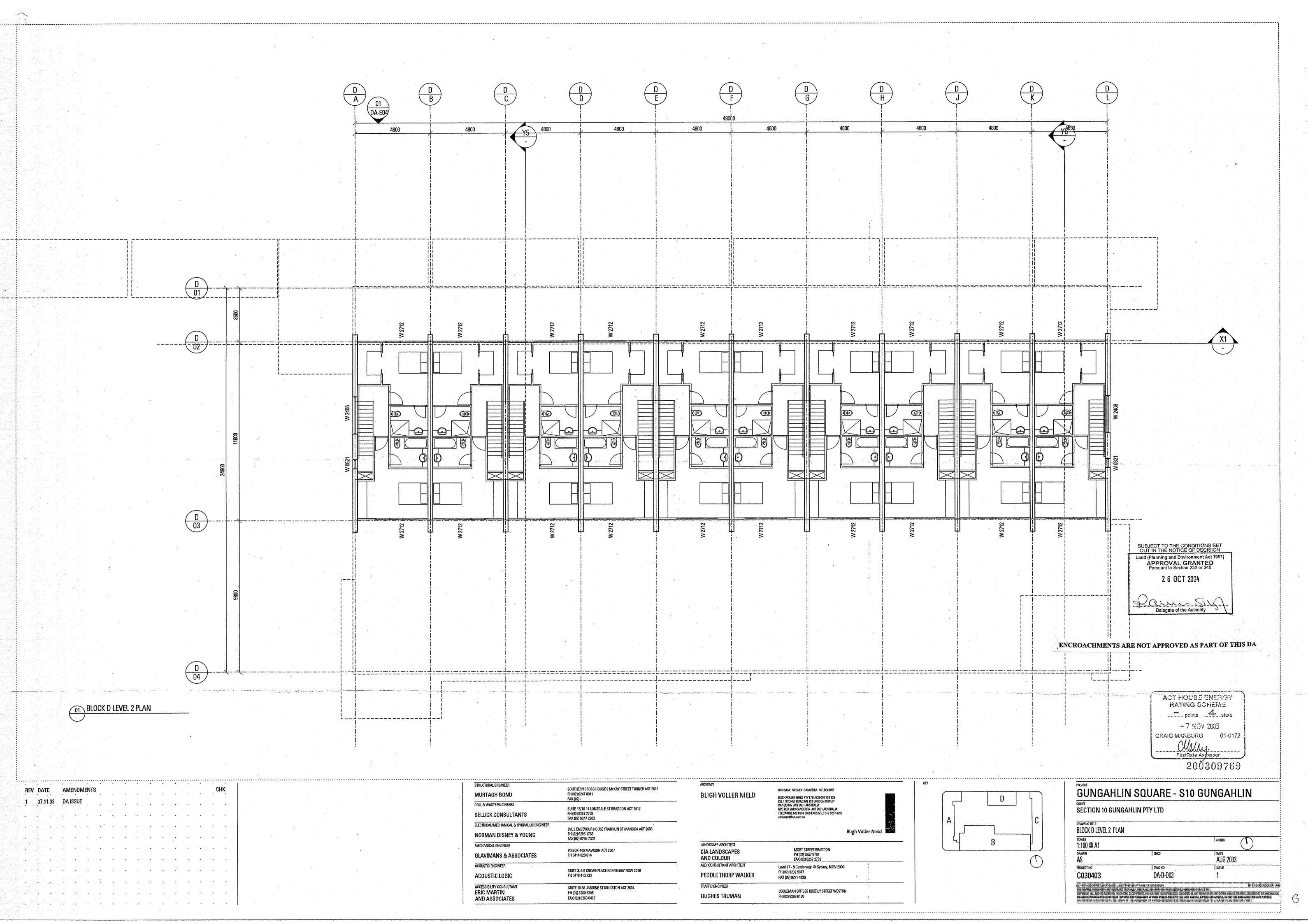
LVL 2 ENDEVOUR HOUSE FRANKLIN ST MANUKA ACT 2603 PH (02) 6295 1788 FAX (02) 6295 7302

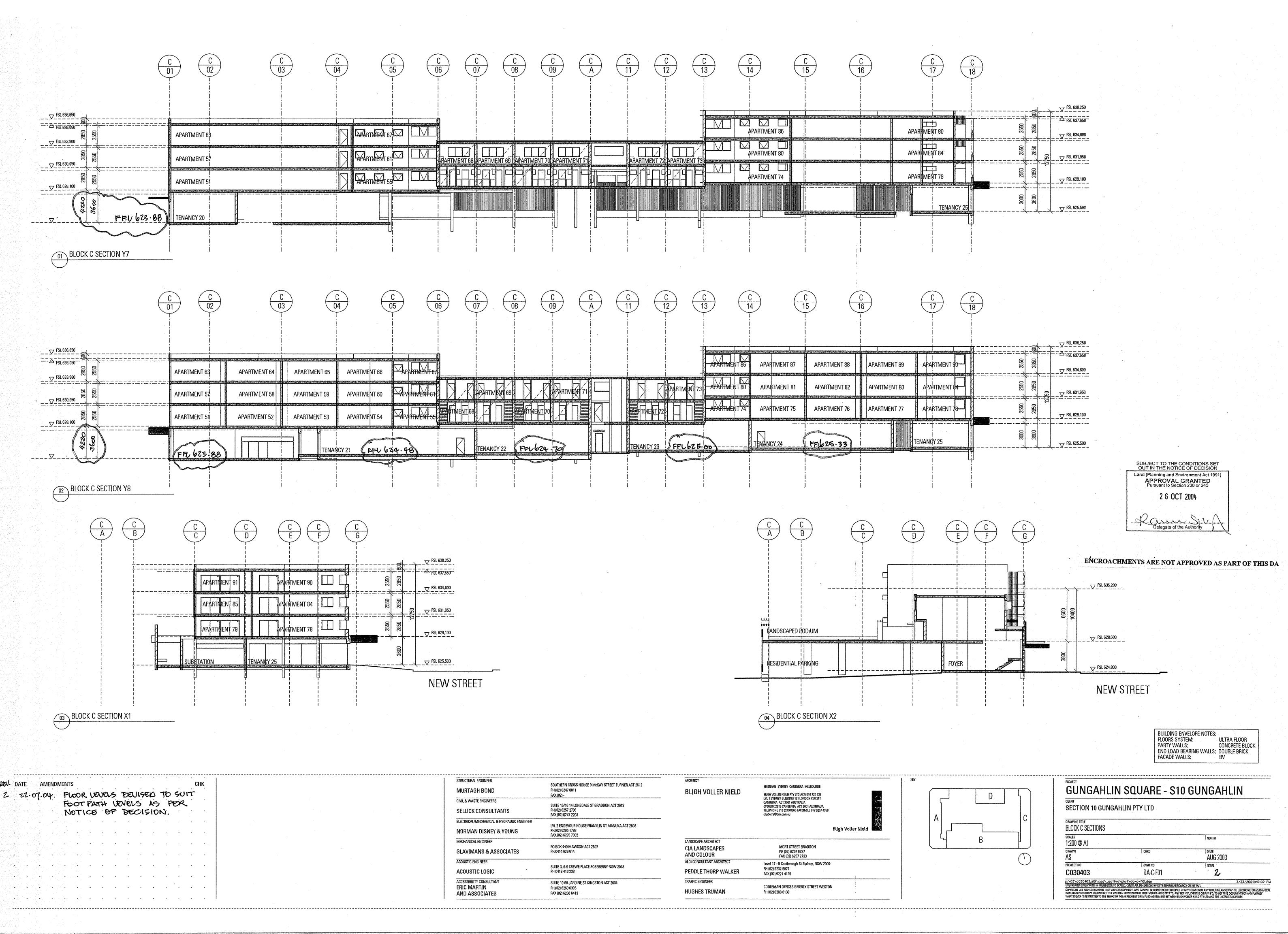
Application No. 200309814 A

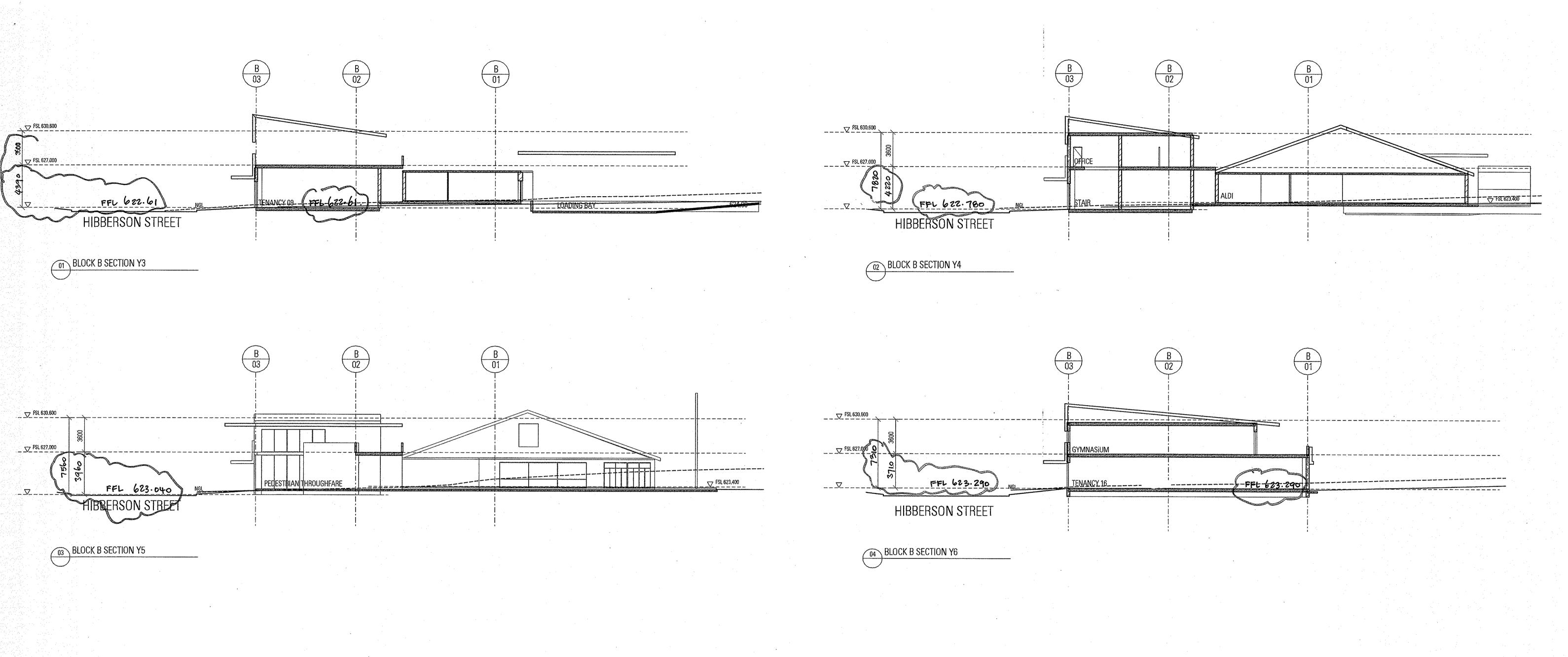









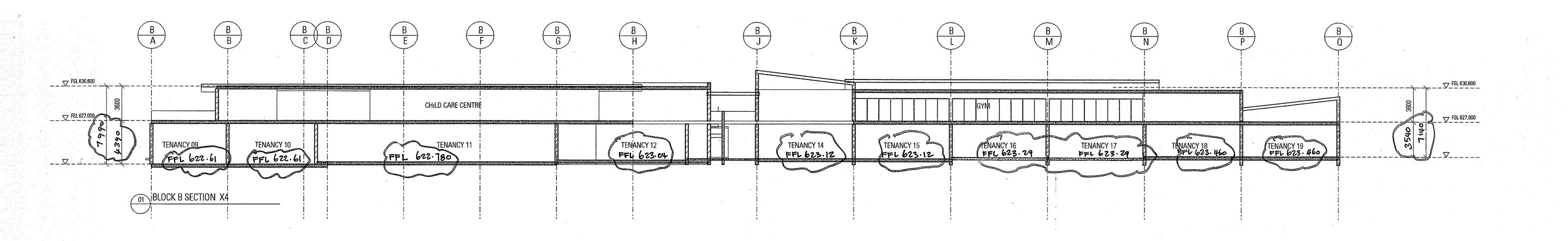


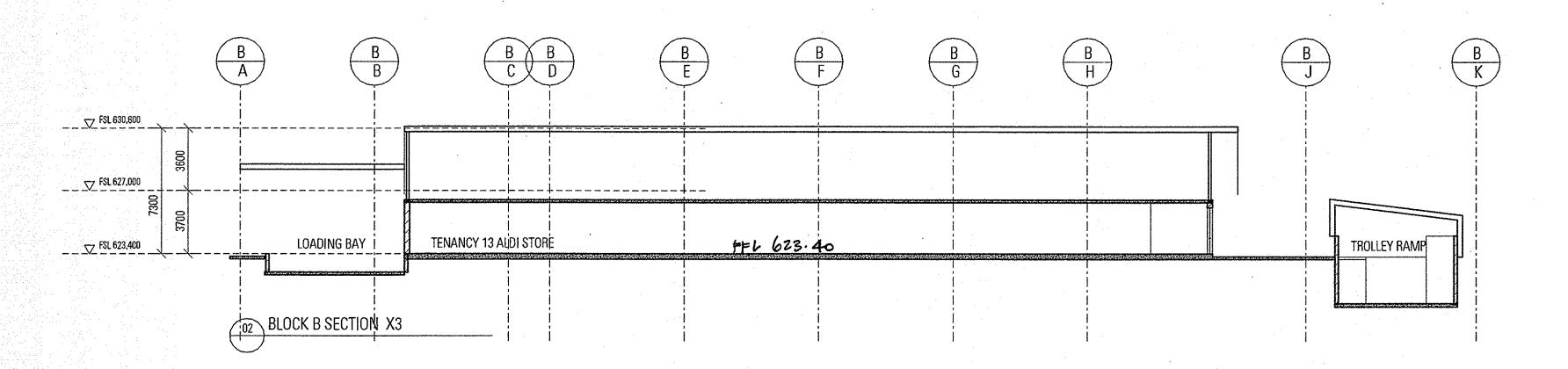


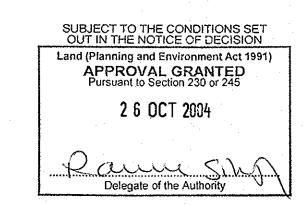


FLOORS SYSTEM: ULTRA FLOOR
FLOORS SYSTEM: ULTRA FLOOR
PARTY WALLS: CONCRETE BLOCK
END LOAD BEARING WALLS: DOUBLE BRICK
FACADE WALLS: BV

AMENDM	тѕ снк	STRUCTURAL ENGINEER	SOUTHERN CROSS HOUSE 9 McKAY STREET TURNER ACT 2612	ARCHITECT	BRISBANE SYDNEY CANBERRA MELBOURNE	KEY	PROJECT
.07.04	FLOOR HAVELS REVISED TO SUIT	MURTAGH BOND	PH (02) 6247 0011 FAX (02) -	BLIGH VOLLER NIELD	BUGH VOLUER MIELD PTY LTD ACN 010 724 339		GUNGAHLIN SQUARE - S10 GUNGAHLIN
	FLOOR LEVELS REVISED TO SUIT FOOTPATH LEVELS AS PER NOTICE OF DECISION	CTVIL & WASTE ENGINEERS SELLICK CONSULTANTS	SUITE 15/16 14 LONSDALE ST BRADDON ACT 2612 PH (02) 6257 2706 FAX (02) 6247 2203		LVL 1 SYDNEY BUILDING 121 LONDON CIRCUIT CANBERRA ACT 2601 AUSTRALIA GPO BOX 2819 CANBERRA ACT 2801 AUSTRALIA TELEPHONE 612 6249 8686 FACSIMILE 612 6257 4958 canberra@byn.com.au		SECTION 10 GUNGAHLIN PTY LTD
		ELECTRICAL/MECHANICAL & HYDRAULIC ENGINEER NORMAN DISNEY & YOUNG	LVL 2 ENDEVOUR HOUSE FRANKLIN ST MANUKA ACT 2603 PH (02) 6295 1788 FAX (02) 6295 7302		Bligh Voller Nield		BLOCK B SECTIONS - SHEET 2 OF 2
		MECHANICAL ENGINEER GLAVIMANS & ASSOCIATES	PO BOX 440 MAWSDN ACT 2607 PH 0414 628 614	LANDSCAPE ARCHITECT CIA LANDSCAPES AND COLOUR	MORT STREET BRADDON РН (02) 6257 6797 FAX (02) 6257 2733	$\begin{array}{c ccccccccccccccccccccccccccccccccccc$	1:200 @ A1  ORAWN   CHKO   DATE  AS ALIC 2002
		ACOUSTIC ENGINEER  ACOUSTIC LOGIC	SUITE 3, 6-9 CREWE PLACE HOSEBERRY NSW 2018 PH 0418 413 233	ALDI CONSULTANT ARCHITECT PEDDLE THORP WALKER	Level 17 - 9 Castlereagh St Sydney, NSW 2000- PH (02) 9232 5877 FAX (02) 9221 4139		PROJECT NO DWG NO ISSUE  C030403 DA-B-F02 2
		ACCESSIBILITY CONSULTANT ERIC MARTIN AND ASSOCIATES	SUITE 10 68 JARDINE ST KINGSTON ACT 2604 PH (02) 6260 6395 FAX (02) 6260 6413	TRAFFIC ENGINEER HUGHES TRUMAN	COOLEMAN OFFICES BRIERLY STREET WESTON PH (02) 6288 6130		D:\03\c030403.si0\cod\_octive\dot\do-d-f02.dgn  USERCURED BIMENSONS IN PREFERENCE TO SCALED, CHECK ALL DIMENSONS ON SITE BEFORE FARRICATION OR SET OUT.  COPPRIGHT ALL RICHES RESERVED. THIS WORK IS COPPRIGHT AND CARNOT BE BEPRIDUCED OR COPIED IN ANY FIRM OH BY ANY OTHER MEANS (CHAPPER INCLUDING PROTOCOPANGEMATIOUT THE WRITTEN PTRAISSON OF BIGHT VOITER METOL PTY ITD. ANY HICKEST, CAPRESS OR IMPHED, TO LIST THIS DOCUR







BUILDING ENVELOPE NOTES:
FLOORS SYSTEM: ULTRA FLOOR
PARTY WALLS: CONCRETE BLOCK
END LOAD BEARING WALLS: DOUBLE BRICK
FACADE WALLS: BV

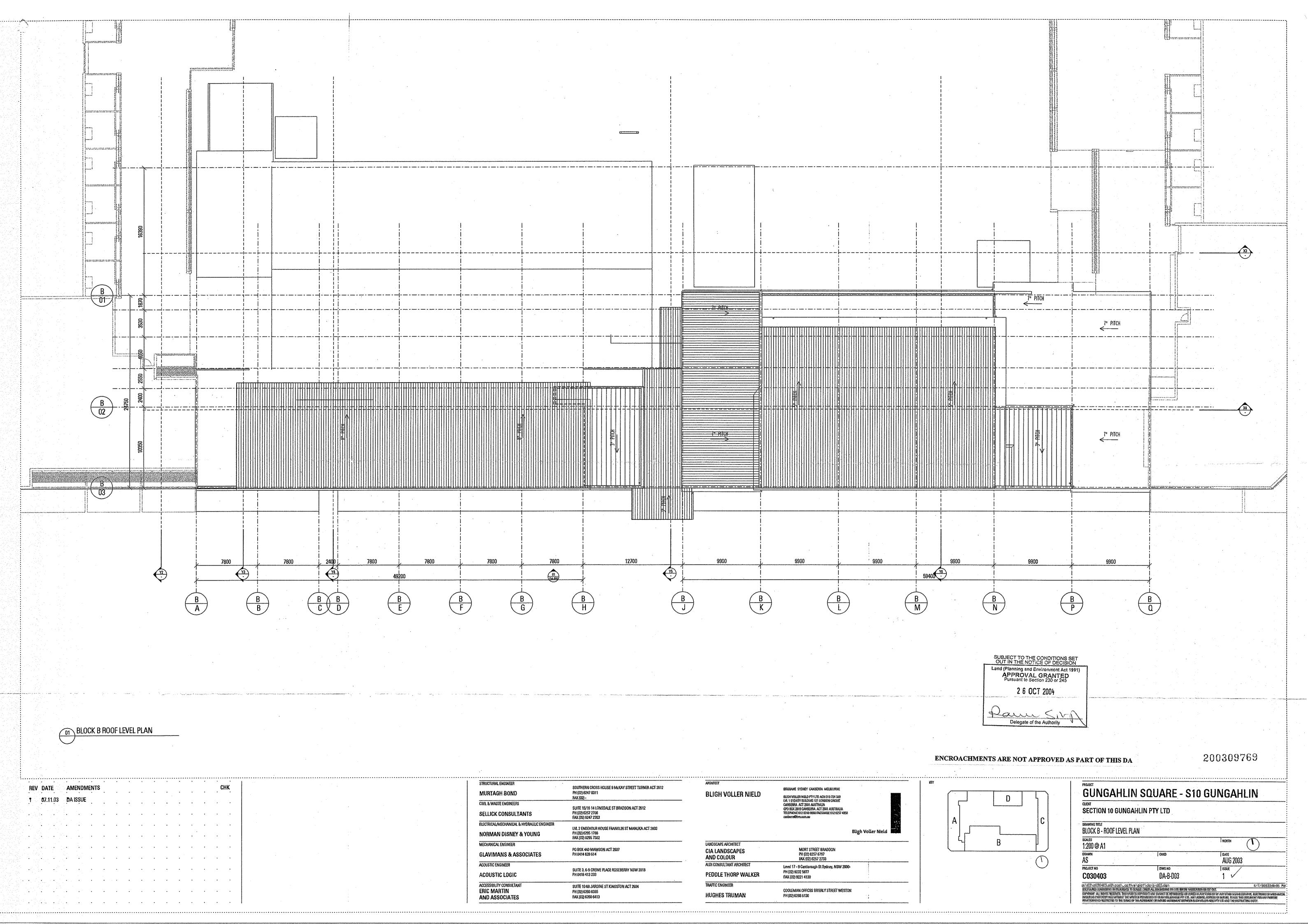
DATE AMEND	MENTS	•			C	НК	
. 22.07.04	FLOOR LEVE	15 TO 9	OIT P	euised	FOOTPA	+11+	ALAS.
	AS PER	NOTICE	OF	decis	10N.		
						•	
						•	
						•	
	• •	•				٠	
				• •		•	,
						_	, , , , , , , , , , , , , , , , , , ,

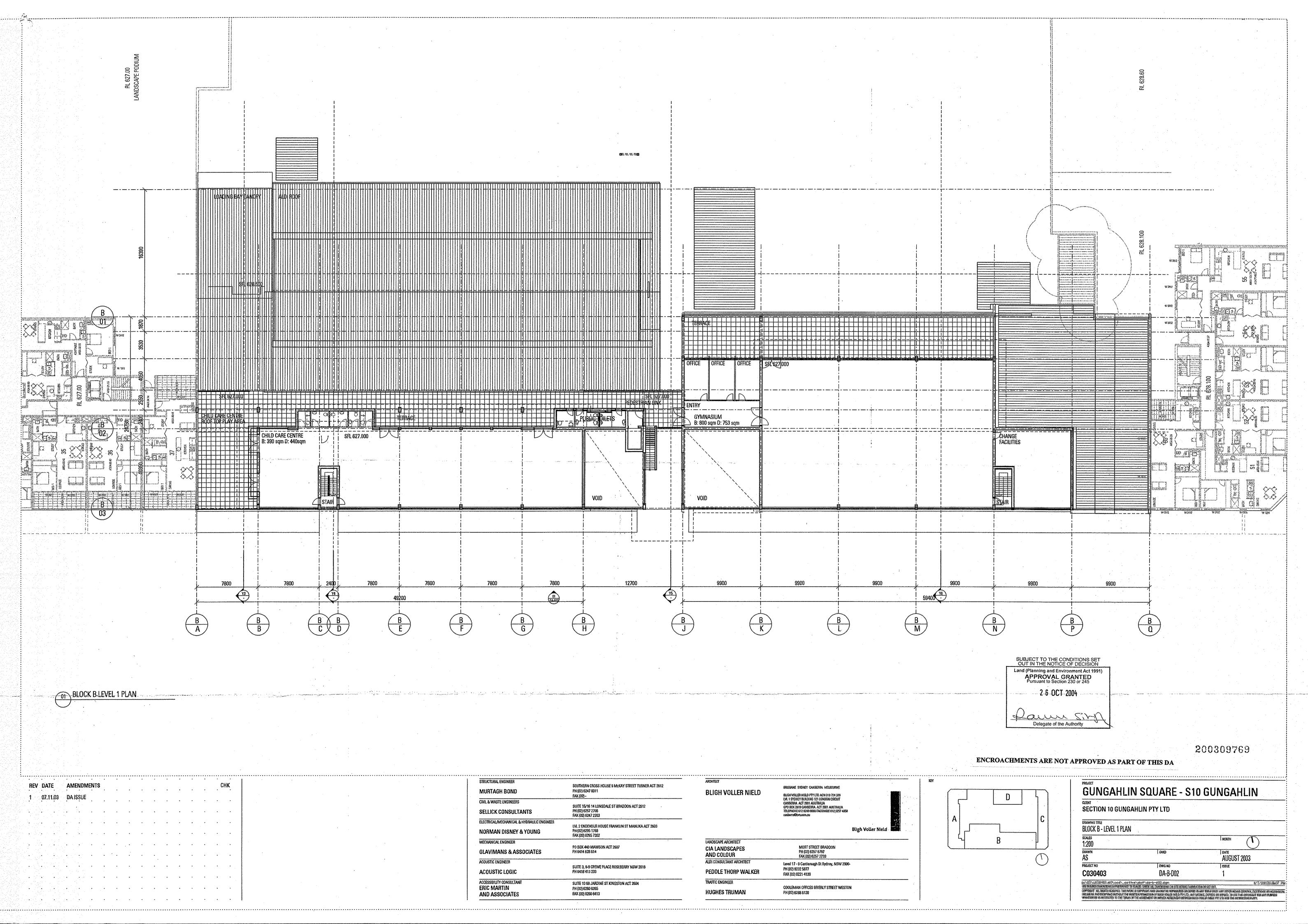
STRUCTURAL ENGINEER	CONTRICTAL GROUPS HOUSE O MANYAN OTRECT TURNING A OF SOAR
MURTAGH BOND	SOUTHERN CROSS HOUSE 9 McKAY STREET TURNER ACT 2612 PH (02) 6247 0011 FAX (02) -
IVIL & WASTE ENGINEERS	
SELLICK CONSULTANTS	SUITE 15/16 14 LONSDALE ST BRADDON ACT 2612 PH (02) 6257 2706 FAX (02) 6247 2203
LECTRICAL/MECHANICAL & HYDRAUUC ENGINEER	
NORMAN DISNEY & YOUNG	LVL 2 ENDEVOUR HOUSE FRANKLIN ST MANUKA ACT 2603 PH (02) 6295 1788 FAX (02) 6295 7302
MECHANICAL ENGINEER	
GLAVIMANS & ASSOCIATES	PO BOX 440 MAWSON ACT 2607 PH 0414 628 614
COUSTIC ENGINEER	
ACOUSTIC LOGIC	SUITE 3, 6-9 CREWE PLACE ROSEBERRY NSW 2018 PH 0418 413 233
CCESSIBILITY CONSULTANT	SUITE 10 68 JARDINE ST KINGSTON ACT 2604
RIC MARTIN	PH (02) 6260 6395
AND ASSOCIATES	FAX (02) 6260 6413

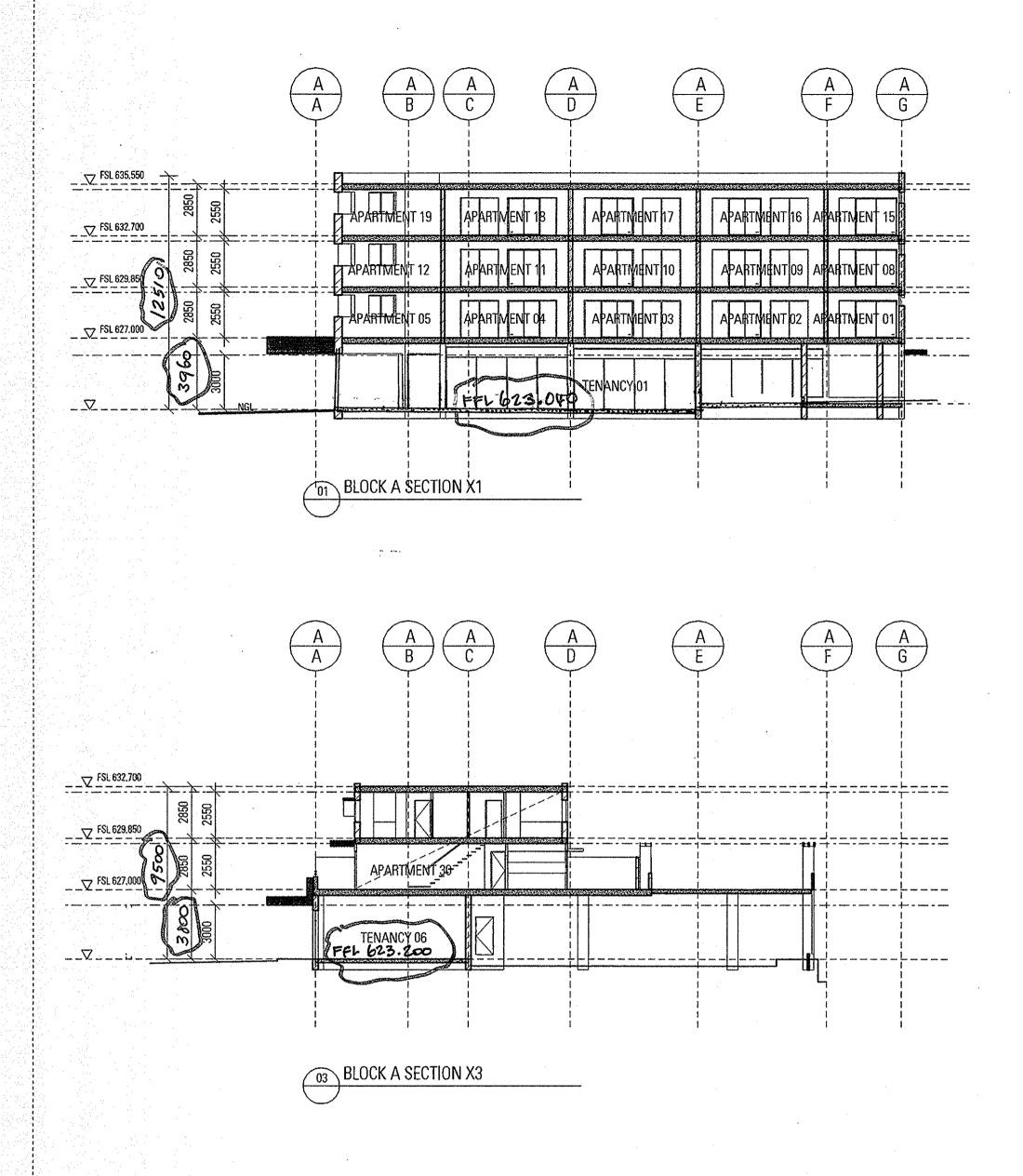
	Brisbane Sydney Canberra Melbourne	1
BLIGH VOLLER NIELD	BUGH VOLLER NIELD PTY LTD ACN 010 724 339 LVI, 1 SYDNEY BUILDING 121 LONDON CROUT CANBERRA ACT 2601 AUSTRALIA CPO BOX 2819 CANBERRA ACT 2601 AUSTRALIA TELEPHONE 612 6249 6866 FACSIMILE 612 6257 4858 Canberra@brin.com.au	
		Bligh Voller Nield
LANDSCAPE ARCHITECT		
CIA LANDSCAPES AND COLOUR	MORT STREET BRADDON PH (02) 6257 6797	,
	FAX (02) 6257 2733	·
ALDI CONSULTANT ARCHITECT	Level 17 - 9 Castlereagh St Sydney, NSW 2000-	
PEDDLE THORP WALKER	PH (02) 9232 5877 FAX (02) 9221 4139	
TRAFFIC ENGINEER		
HUGHES TRUMAN	COOLEMAN OFFICES BRIERLY STREET WESTON PH (02) 6288 6130	4

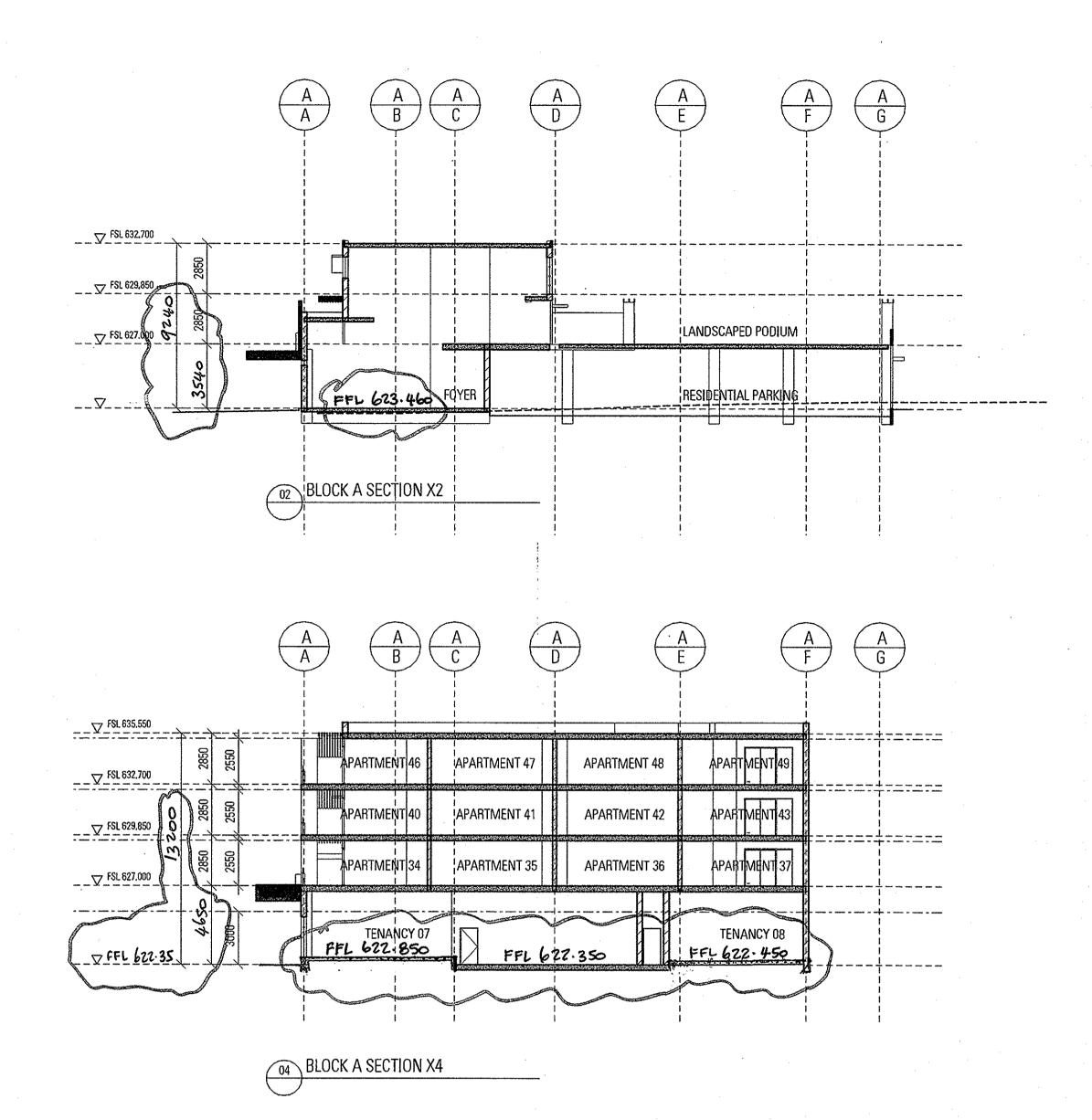
<u> </u>	D		٠
A		C	
	В		
	·		

CUENT OF CTION 10 OUNG	ALUIN DTV LTD		
SECTION 10 GUNG	AHLIN PIY LID	•	
DRAWING TITLE BLOCK B SECTIONS - SH	EET 1 OF 2		
scales 1;200 @ A1		NORTH	
drawn AS	CHKO	AUG 2003	
PROJECT NO	DWG NO	ISSUE	
C030403	DA-B-F01	7	






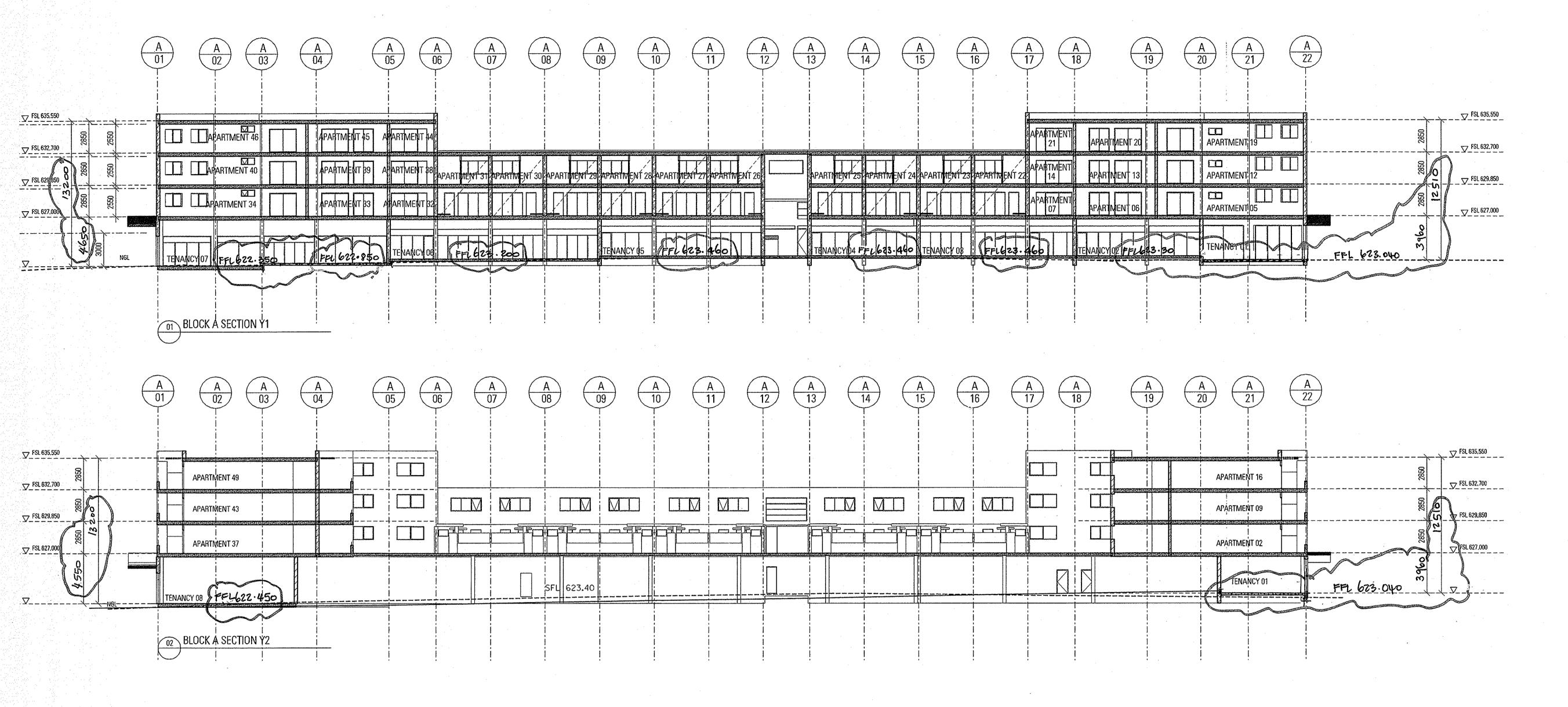







BUILDING ENVELOPE NOTES:
FLOORS SYSTEM: ULTRA FLOOR
PARTY WALLS: CONCRETE BLOCK
END LOAD BEARING WALLS: DOUBLE BRICK
FACADE WALLS: BV







BUILDING ENVELOPE NOTES:
FLOORS SYSTEM:
PARTY WALLS:
CONCRETE BLOCK
END LOAD BEARING WALLS:
FACADE WALLS:
BV

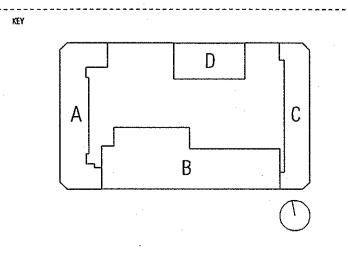
DATE AMENDMENTS

CHK

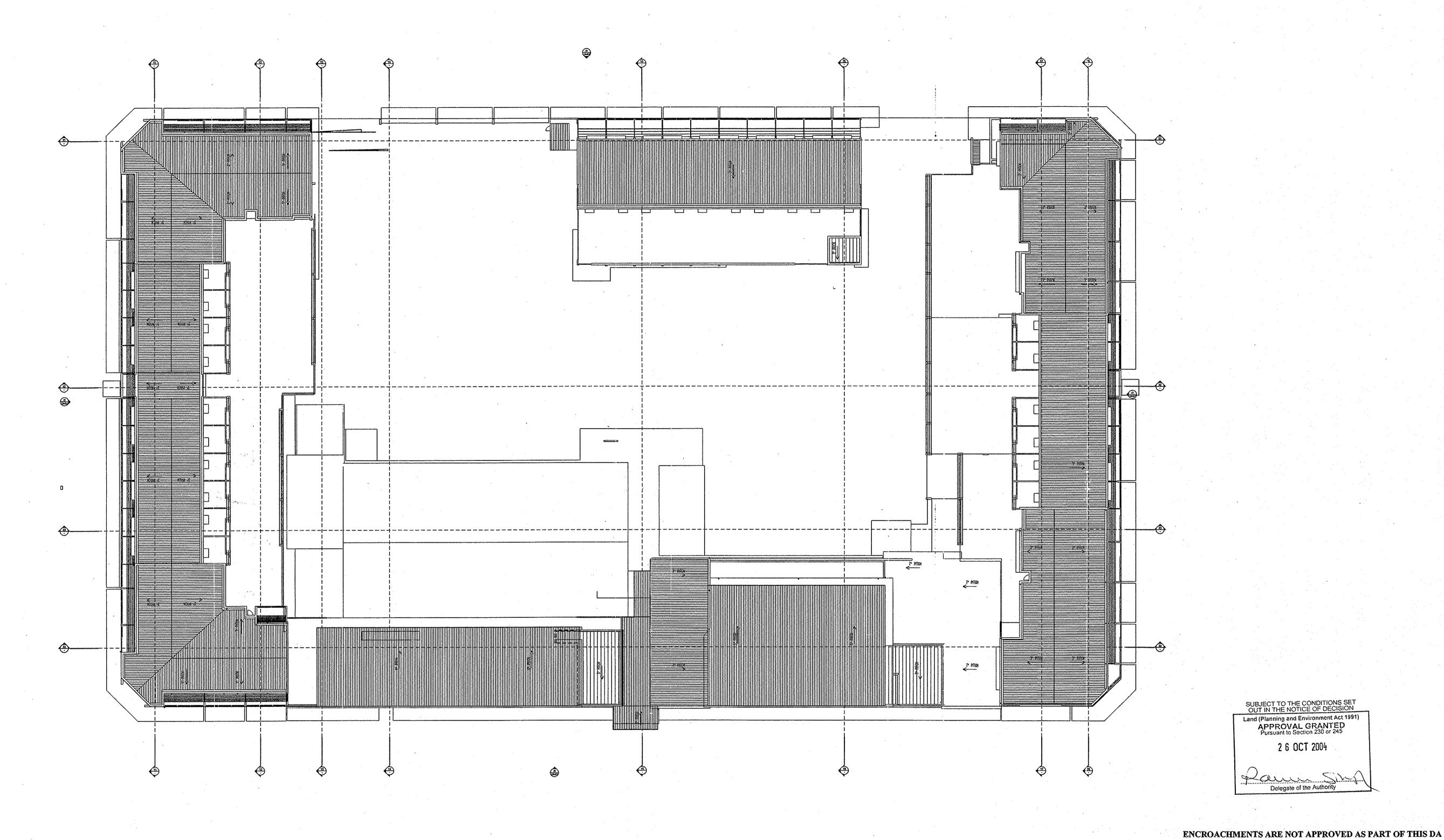
2 27.07.04 FLOOR LEVELS REVISED TO SUIT
FOOTPATH LEVELS AS PER
NOTICE OF DECISION

STRUCTURAL ENGINEER SOUTHERN CROSS HOUSE 9 McKAY STREET TURNER ACT 2612 MURTAGH BOND PH (02) 6247 0011 FAX (02) -CIVIL & WASTE ENGINEERS SUITE 15/16 14 LONSDALE ST BRADDON ACT 2612 PH (02) 6257 2706 SELLICK CONSULTANTS FAX (02) 6247 2203 ELECTRICAL/MECHANICAL & HYDRAULIC ENGINEER LVL 2 ENDEVOUR HOUSE FRANKLIN ST MANUKA ACT 2603 PH (02) 6295 1788 FAX (02) 6295 7302 NORMAN DISNEY & YOUNG MECHANICAL ENGINEER PO BOX 440 MAWSDN ACT 2607 **GLAVIMANS & ASSOCIATES** PH 0414 628 614 ACOUSTIC ENGINEER SUITE 3, 6-9 CREWE PLACE ROSEBERRY NSW 2018 ACOUSTIC LOGIC PH 0418 413 233 ACCESSIBILITY CONSULTANT SUITE 10 68 JARDINE ST KINGSTON ACT 2604 ERIC MARTIN PH (02) 6260 6395 AND ASSOCIATES FAX (02) 6260 6413

**BLIGH VOLLER NIELD** BUGH VOLLER NIELD PTY LTD ACN 010 724 339 LVI, 1 SYDNEY BULDING 121 LONDON CRECUT CANBERRA ACT 2601 AUSTRALIA GPO BOX 2819 CANBERRA ACT 2601 AUSTRALIA TELEPHONE 612 6249 8666 FACSIMILE 612 6257 495 Bligh Voller Nield LANOSCAPE ARCHITECT MORT STREET BRADDON PH (02) 6257 6797 FAX (02) 6257 2733 CIA LANDSCAPES AND COLOUR **ALDI CONSULTANT ARCHITECT** Level 17 - 9 Castlereagh St Sydney, NSW 2000-PH (02) 9232 5877 PEDDLE THORP WALKER FAX (02) 9221 4139 TRAFFIC ENGINEER COOLEMAN OFFICES BRIERLY STREET WESTON **HUGHES TRUMAN** PH (02) 6288 6130



SECTION 10 GUNGA	AHLIN PTY LTD	
DRAWING TITLE BLOCK A SECTIONS - SHI	EET 1 OF 1	
scales 1:200 @ A1		NORTH
drawn AS	. СНКО	l date AUG 2003
PROJECT NO	DWG NO	ISSUE
C030403	DA-A-F01	2.



SUBJECT TO THE CONDITIONS SET OUT IN THE NOTICE OF DECISION

Land (Planning and Environment Act 1991)

APPROVAL GRANTED

Pursuant to Section 230 or 245

2 6 OCT 2004

Delegate of the Authority

STRUCTURAL ENGINEER SOUTHERN CROSS HOUSE 9 McKAY STREET TURNER ACT 2612 PH (02) 6247 0011 FAX (02) -BRISBANE SYDNEY CANSERRA MELBOURNE GUNGAHLIN SQUARE - S10 GUNGAHLIN **MURTAGH BOND BLIGH VOLLER NIELD** BLIGH VOLLER NIELD PTY LTD ACN 010 724 339
LVL 1 SYDNEY BUILDING 121 LONDON CIRCUIT
CANBERRA ACT 2501 AUSTRALIA
GPO BOX 2819 CANBERRA ACT 2501 AUSTRALIA
TELEPHONE 612 6249 3868 FACSIMILE 612 6257 4958 SECTION 10 GUNGAHLIN PTY LTD CIVIL & WASTE ENGINEERS SUITE 15/16 14 LONSDALE ST BRADDON ACT 2612 PH (02) 6257 2706 FAX (02) 6247 2203 SELLICK CONSULTANTS DRAWING TITLE SITE PLAN - ROOF ELECTRICAL/MECHANICAL & HYDRAULIC ENGINEER 1.VL 2 ENDEVOUR HOUSE FRANKLIN ST MANUKA ACT 2603 PH (02) 6295 1788 FAX (02) 6295 7302 Bligh Voller Nield NORMAN DISNEY & YOUNG scales 1:350 NORTH LANDSCAPE ARCHITECT MECHANICAL ENGINEER MORT STREET BRADDON PH (02) 6257 6797 FAX (02) 6257 2733 PO BOX 440 MAWSON ACT 2607 PH 0414 628 614 CIA LANDSCAPES AUG 2003 **GLAVIMANS & ASSOCIATES** AND COLOUR ACOUSTIC ENGINEER ALDI CONSULTANT ARCHITECT Level 17 - 9 Castlereagh St Sydney, NSW 2000-PH (02) 9232 5877 FAX (02) 9221 4139 SUITE 3, 6-9 CREWE PLACE ROSEBERRY NSW 2018 PH 0418 413 233 DA-D05 PEDDLE THORP WALKER ACOUSTIC LOGIC C030403 ertell conflicted and conflict interpretation of the conflicted and th TRAFFIC ENGINEER ACCESSIBILITY CONSULTANT SUITE 10 68 JARDINE ST KINGSTON ACT 2604 COOLEMAN OFFICES BRIERLY STREET WESTON PH (02) 6288 6130 ERIC MARTIN PH (02) 6260 6395 **HUGHES TRUMAN** AND ASSOCIATES FAX (02) 6260 6413

A4)8POE005 of noticollegal

